PRIMAX ELECTRONICS

QUARTERLY FINANCIAL RESULTS | TAIWAN | 23 FEBRUARY 2023

For More Information Please Contact

Ellen Tseng Senior Director | Investor Relations | Taiwan

IR@primax.com.tw

Dave Chiou Investor Relations | Taiwan



INVESTOR RELATIONS

Primax Electronics 4Q 2022 Financial Results



PRIMAX ELECTRONICS



Primax Speakers

YY Hsiao General Manager | CFO | Taiwan

Ellen Tseng Senior Director | Investor Relations | Taiwan



Safe Harbor And Disclaimer

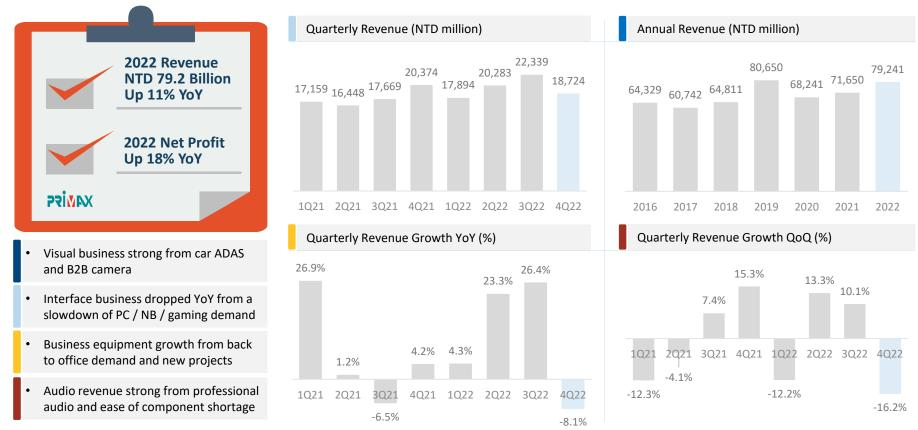
Primax's presentation contains forward-looking statements subject to significant risks and uncertainties. Forward-looking statements generally relate to future events or our future financial or operating performance. In this context, you can identify forwardlooking statements because they contain words such as "may," "will," "should," "expects," "plans," "anticipates," "could," "intends," "target," "projects," "contemplates," "believes," "estimates," "predicts," "potential" or "continue" or the negative of these words or other similar terms or expressions that concern our expectations, strategy, plans or intentions.

Actual results may differ materially from those contained in the forward-looking statements due to risk and uncertainties resulting from a number of important factors.

Such factors include, but are not limited to: our highly competitive environment; the cyclical nature of our business; our ability to develop new products; and our successful execution in new business developments, etc. All forward-looking statements in this presentation are based on information available to us as of the date hereof, and we undertake no obligation to update these forward-looking statements for new information, future events, otherwise, or update the reasons why actual results could differ materially from those anticipated in the forward-looking statements, even if new information becomes available in the future.

Copyright © 2023 Primax Electronics

PRIMAX HIGHLIGHTS OF THE YEAR



PRIMAX FINANCIAL DASHBOARD

Primax 4Q22 Highlights – Profit Before Tax (PBT), Gross Margin, Operating Margin, EPS, And Return On Equity And Assets

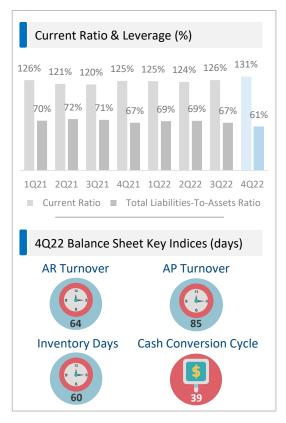


PRIMAX INCOME STATEMENT



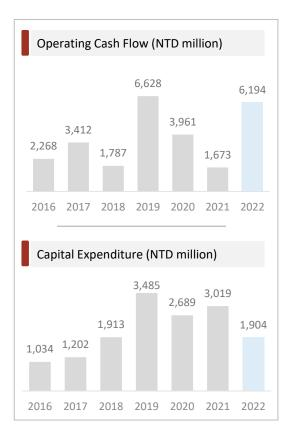
(NTD million)	4Q 2022	3Q 2022	4Q 2021	QoQ	ΥοΥ
Net Sales	18,724	22,339	20,374	-16.2%	-8.1%
COGS	15,915	19,162	17,717		
Gross Profit	2,808	3,177	2,657	-11.6%	5.7%
Gross Margin (%)	15.0%	14.2%	13.0%	0.8 ppt	2.0 ppt
Operating Expense	2,043	2,131	1,832	-4.1%	11.5%
Operating Expense (%)	10.9%	9.5%	9.0%	1.4 ppt	1.9 ppt
Operating Income	765	1,046	825	-26.9%	-7.3%
Operating Margin (%)	4.1%	4.7%	4.0%	-0.6 ppt	0.1 ppt
Non-operating Items	28	144	(92)		
Income before Tax	793	1,190	733	-33.4%	8.2%
Income Tax	164	250	155		
Net Income	629	940	578	-33.1%	8.8%
Net Margin (%)	3.4%	4.2%	2.8%	-0.8 ppt	0.6 ppt
NI attributed to Primax	602	878	510	-31.4%	18.0%
EPS (NTD)	1.33	1.95	1.13	-31.8%	17.7%

PRIMAX BALANCE SHEET



(NTD million)	4Q 2022	3Q 2022	2Q 2022	1Q 2022	4Q 2021
Cash	6,285	6,713	5,087	7,529	4,839
Notes & Accounts Receivable	14,338	16,639	15,340	13,811	13,375
Inventory	9,354	10,302	12,984	14,257	13,165
Total Current Assets	33,260	39,276	40,261	42,796	35,729
Fixed Assets	8,247	8,083	7,846	7,933	7,605
Total Assets	47,264	53,340	54,111	56,927	49,474
Notes & Accounts Payable	14,039	16,177	15,869	17,078	17,693
S-T Borrowings	489	3,510	6,145	8,837	2,031
Others	0	435	407	449	435
Total Current Liabilities	25,336	31,086	32,546	34,283	28,532
L-T Borrowings	464	978	1,555	1,604	1,026
Total Liabilities	28,970	35,619	37,605	39,287	33,032
Total Equity	18,294	17,721	16,506	17,640	16,443
Net Debt-To-Equity (%)	-29%	-13%	16%	17%	-11%

PRIMAX STATEMENT OF CASH FLOWS



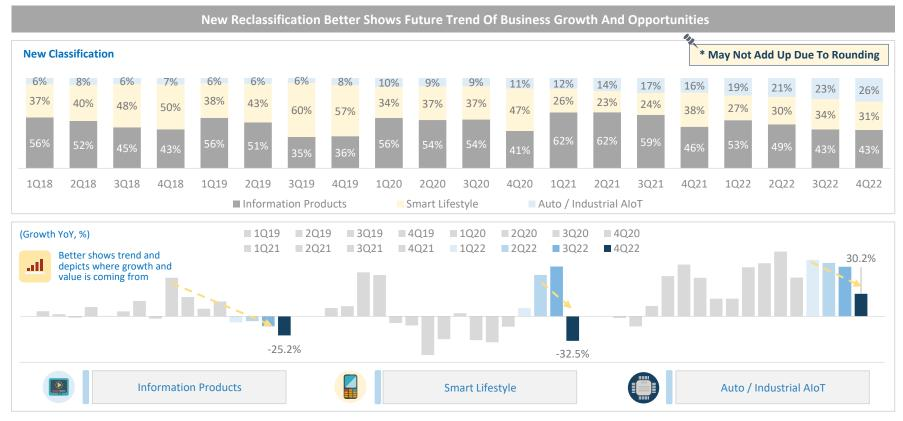
(NTD million)	4Q22 YTD	3Q22 YTD	2Q22 YTD	1Q22 YTD	4Q21 YTD
From Operations	6,194	3,658	(1,028)	(1,816)	1,673
- Income Before Tax	3,629	2,836	1,646	687	3,030
- Depreciation & Amortization	1,887	1,409	938	464	1,941
- Notes & Accounts Receivable	(2,066)	(3,975)	(1,890)	(347)	216
- Notes & Accounts Payable	(3,655)	(1,516)	(1,824)	(616)	(1,308)
- Inventory	3,811	2,863	180	(1,116)	(2,917)
- Other Operating Sources	2,588	2,041	(78)	(888)	873
From Investment	(534)	(1,718)	(3,136)	(3,162)	(3,874)
- Fixed Assets	(1,904)	(1,424)	(863)	(453)	(3,019)
- Others & Amortized Cost*	1,370	(294)	(2,273)	(2,709)	(855)
From Financing	(4,533)	(507)	4,146	7,341	227
- S-T Borrowings	(1,541)	1,479	4,114	6,806	1,126
- L-T Borrowings	(997)	(48)	501	593	705
- Cash Dividend	(1,411)	(1,411)			(1,355)
- Other Financing Sources	(584)	(527)	(469)	(58)	(249)
Net Cash Position Change	1,128	1,433	(19)	2,364	(1,973)
Effect of Foreign Currency	318	441	266	326	(123)
Cash At Beginning of Year	4,839	4,839	4,839	4,839	6,935
Ending Cash Balance	6,285	6,713	5,087	7,529	4,839

Note: *Financial Assets Measured At Amortized Cost

INVESTOR RELATIONS & QUARTERLY UPDATE | 7

PRIMAX | COPYRIGHT © 2023 PRIMAX ELECTRONICS

REVENUE BREAKDOWN NEW RECLASSIFICATION



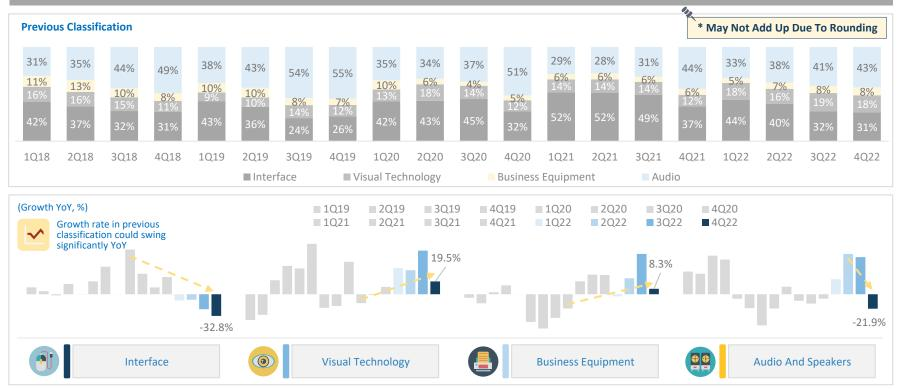
INVESTOR RELATIONS & QUARTERLY UPDATE | 8

PRIMAX – PRODUCT PORTFOLIO NEW RECLASSIFICATION

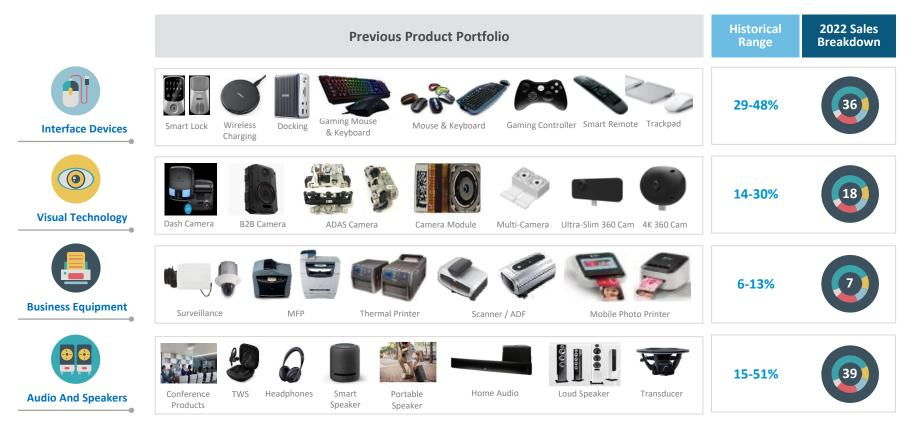


REVENUE BREAKDOWN PREVIOUS CLASSIFICATION

Previous Classification Is Based On Product Segments Making It Hard To See Where Growth Is Coming From



PRIMAX – PRODUCT PORTFOLIO PREVIOUS CLASSIFICATION



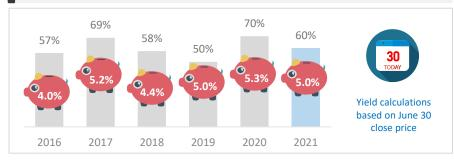
CASH DIVIDEND AND 2023 CALENDAR

 3.20
 3.00
 3.10

 2.50
 2.40
 2.40

 2.016
 2017
 2018
 2019
 2020
 2021

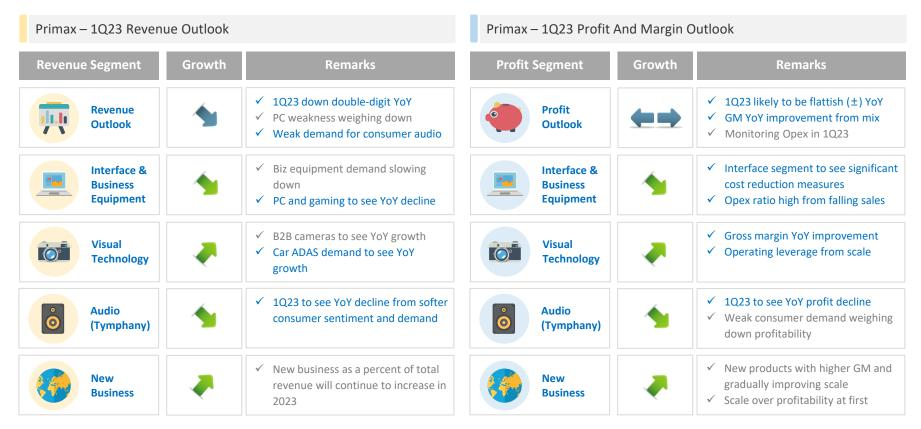
Cash Dividend Payout And Dividend Yield (%)



Financial Calendar For 2023 And CSR & ESG Awards

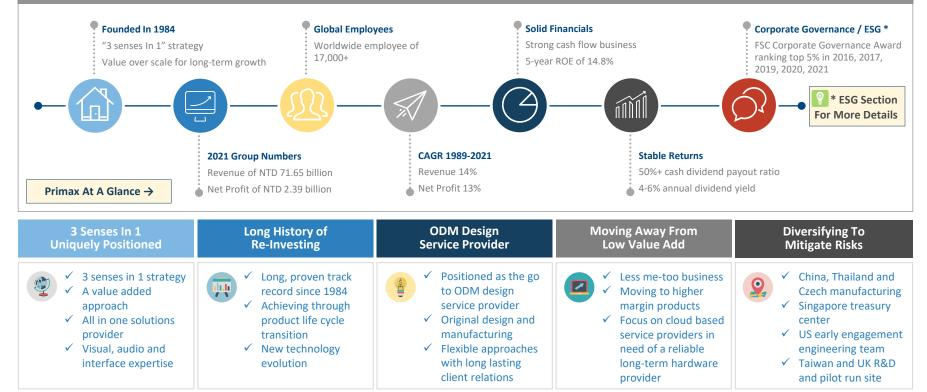


PRIMAX – 1Q23 REVENUE AND PROFIT OUTLOOK



PRIMAX GROWTH STRATEGY AND CORE COMPETENCY

Primax – A Long-Term Proven Growth Story With Unique Positioning And Core Competency



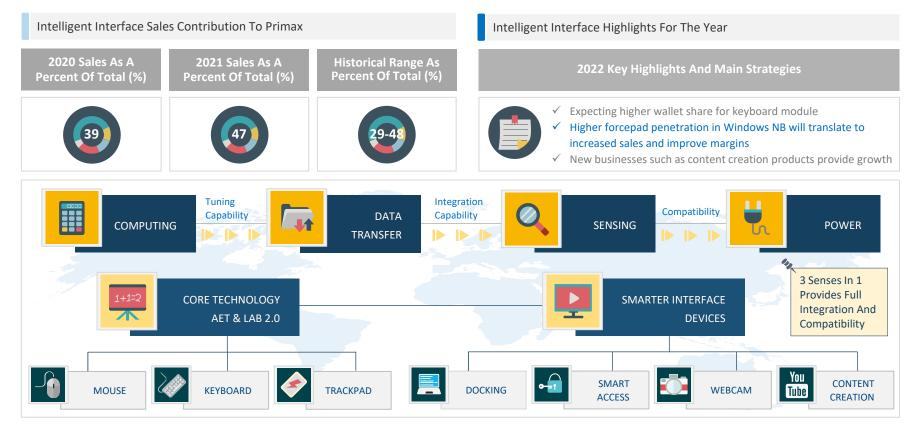
RIDING ON THE TREND OF SMART EVERYTHING

Using 3 Senses In 1 To Become An Unique Hardware Solutions Provider

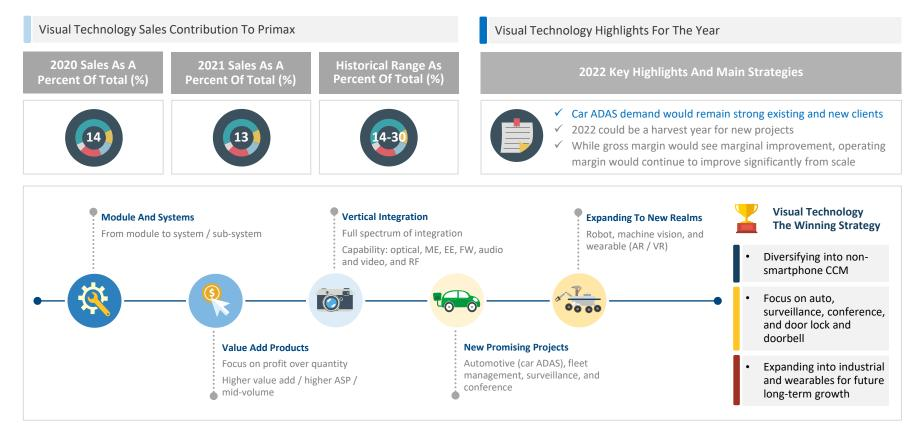




PRIMAX – INTELLIGENT INTERFACE GROWTH



PRIMAX – VISUAL TECHNOLOGY IN PROMISING REALMS



PRIMAX – BUSINESS EQUIPMENT IS A CASH COW



Diversification Into Other Businesses

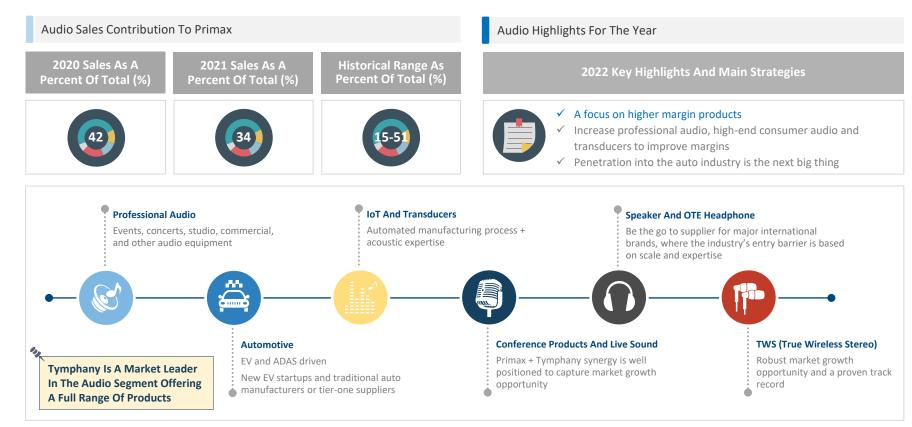




Surveillance And Fitness Are Future Growth Drivers

- Growing health awareness = opportunity to become a long-term hardware provider for customers
- Higher ASP with higher margins for fitness products
- A few new customers in 2022 and expecting more

PRIMAX – WELL POSITIONED IN AUDIO SEGMENT



PRIMAX – KEY INVESTMENT THESIS

Key Investment Thesis	Why Primax?	Key Investment Thesis	Why Primax?
Growth Opportunities	 ✓ 3 senses in 1 strategy ✓ Car electronics (EV / ADAS / audio), fleet management ✓ Surveillance, smart door lock and doorbell and smart access 	Capital Deployment	 ✓ Increase dividend payout ✓ Less capex and strong free cash flow generating ability ✓ Prudent M&A plans and less impairment losses
Capitalizing On Mega Trends	 AloT, smart home, 5G / cloud / Al, auto, new audio and fitness equipment Wearables (AR / VR) and robotics (industrial applications) 	Shareholder Return	 ✓ Historically paid out 50-70% of earnings as cash dividend ✓ Cash dividend yield of 4-6% ✓ ROIC > 13% and ROE at about 15%
Margin And Profit Expansions	 ✓ Better product and customer mix ✓ Increase new businesses and focus on low-medium volume but higher margin and / or ASP products 	Sustainability, ESG And CSR	 ✓ Management has strong commitment to CSR / ESG ✓ Primax is often ranked as one of the best CSR /ESG listed entities in Taiwan

24%

Primax GHG Emissions Cut Since 2019

RE100

Pledging To Use 100% Green Energy By 2040

PRIMAX ESG HIGHLIGHTS

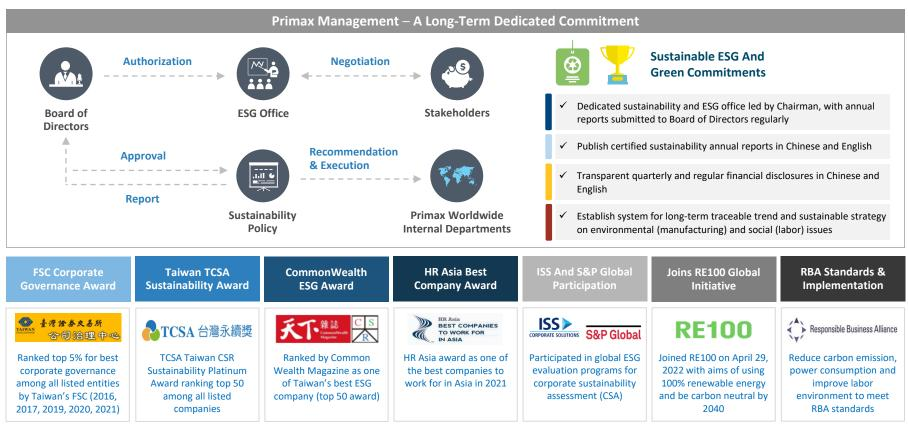
LONG-TERM COMMITMENT AND SUSTAINABILITY PERFORMANCE

Achievements

- ✓ Joined RE100 with aims of becoming carbon neutral by 2040
- ✓ Ranked top 5% for best corporate governance among all listed entities by Taiwan's FSC (2016, 2017, 2019, 2020, 2021)
- ✓ GHG emissions dropped 23.56% since 2019
- ✓ No violation of economic law, social law or related fines
- ✓ No child labor or forced compulsory labor
- ✓ Gender equality and zero tolerance on discrimination and harassment



PRIMAX SUSTAINABILITY AND ESG COMMITMENT



INVESTOR RELATIONS & QUARTERLY UPDATE | 22

PRIMAX COMMITMENT ON GREEN OPERATIONS

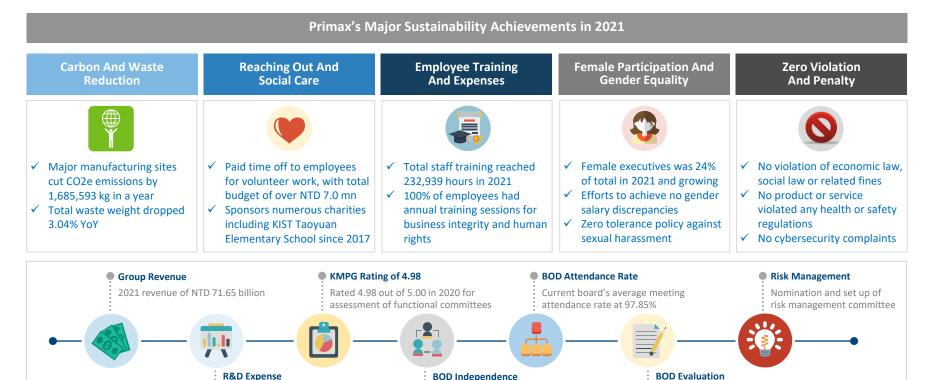
	Greenhouse Gas	Carbon Emission	Water Intensity	Energy Consumption	Green Environment
Primax Goals	Setting stringent	Long-term committed	Water conservation	Aims of cutting energy	Cutting hazardous
	greenhouse gas (GHG)	target aiming to be	methods implemented in	consumption while lifting	substance usage and
	targets with deadlines	carbon neutral by 2040	buildings and factories	ratio of renewables	effective management
Achievements	 ✓ Since 2019 (base year), total GHG emissions by Primax Group is down 23.56%, while GHG emission intensity is down 13.96% ✓ 14.2M KWh of electricity were offset in 2021 or the equivalent of 11,527 tonnes of CO2e 	 Setting carbon reduction goals based on SBTi Adopted SGS TCFD for systematic identification and management of climate change risks, and received "Pioneer Award" for outstanding achievements Joined RE 100 in 2022 	 Active management and control of water usage at all offices, plants and facilities Primax Group's water intensity decreased 7.45% compared to 2020 	 ✓ Active management and control of energy consumption in all Primax facilities ✓ Primax Group's energy consumption is down 8.2% compared to 2020 	 ✓ Hazardous substance management system installed ✓ Environment management system installed ✓ Primax Group's total waste weight dropped 3.04% YoY in 2020
Certifications	ISO 14064-1 verification	Adopted SBTi approach	ISO 14046 verification	ISO 50001 certification	ISO 14001 certification
	Renewable energy	Joined and adopted TCFD	Water footprint	Energy management	IECQ QC 080000
	certificates	framework and RE 100	certificates	system installed	certification

Note: * Science Based Targets initiative (STBi), Task Force On Climate-Related Financial Disclosures (TCFD)

PRIMAX SUSTAINABILITY PERFORMANCE

2021 R&D expense

reached NTD 2.9 billion



BOD Independence

Over 50% of independent • board of directors (BOD)

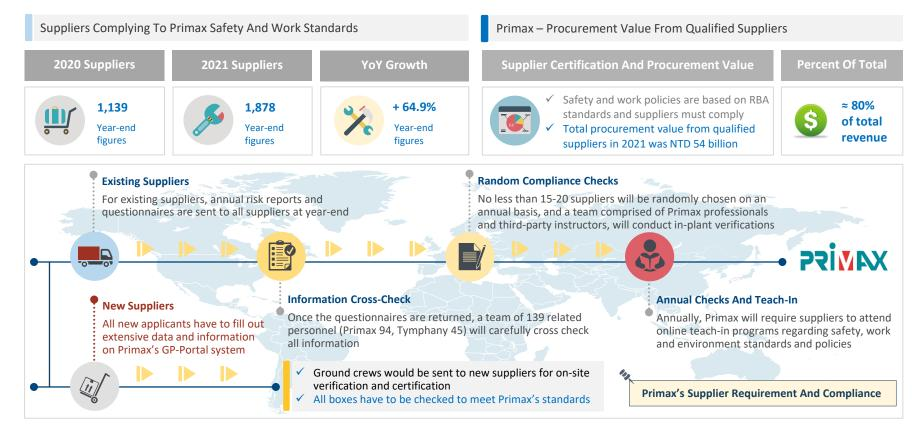
Governance & Operations

BOD Evaluation

Duly executed and disclosed

performance evaluation

PRIMAX SUPPLIER REQUIREMENTS AND COMPLIANCE



Primax Electronics Headquarter

Taipei City No. 669, Ruiguang Road, Neihu District 114 Taipei City, Taiwan (886 2) 2798 9008 IR@primax.com.tw

About Primax Electronics

<u>Primiax Electronics</u> was founded in 1984 and is a leading supplier of IT, electronic and consumer solutions. The company is headquartered at Neihu Technology Park in Taipei City. Guided by the principle of "Global Operations with R&D and Smart Manufacturing in Taiwan", Primax now operates across Asia, The Americas and Europe. Highly-efficient production sites have been established in Taiwan, China and Thailand and the company has over 10,000 employees worldwide.

Seeing the potential of cloud technology and IoT, Primax has successfully developed human-machine interface products with touch, voice control, gesture recognition and wearable functions. Vision and video products have achieved notable successes in smart surveillance systems, mobile devices, smart homes, and advanced driver assistance systems. Our insistence on maintaining high yields as well as high quality in manufacturing and development is backed by our technical expertise. Our implementation of smart system engineering has also made us an indispensable partner for leading international brands and has allowed us to build up the energy needed for future growth. For the latest news from Primax Electronics, visit our website or follow us on fin •

Safe Harbor And Disclaimer

Primax's presentation contains forward-looking statements subject to significant risks and uncertainties. Forward-looking statements generally relate to future events or our future financial or operating performance. In this context, you can identify forward-looking statements because they contain words such as "may," "will," "should," "expects," "plans," "anticipates," "could," "intends," "target," "projects," "contemplates," "believes," "estimates," "predicts," "potential" or "continue" or the negative of these words or other similar terms or expressions that concern our expectations, strategy, plans or intentions.

Actual results may differ materially from those contained in the forward-looking statements due to risk and uncertainties resulting from a number of important factors. Such factors include, but are not limited to: our highly competitive environment; the cyclical nature of our business; our ability to develop new products; and our successful execution in new business developments, etc. All forward-looking statements in this presentation are based on information available to us as of the date hereof, and we undertake no obligation to update these forward-looking statements for new information, future events, otherwise, or update the reasons why actual results could differ materially from those anticipated in the forward-looking statements, even if new information becomes available in the future.



Copyright © 2023 Primax Electronics